Wallace Community College Selma Fact Book 2020-2021



Published by the Office of Institutional Effectiveness and Research Veronica Brown, Director of Institutional Effectiveness and Research Office of Institutional Effectiveness and Research Hank Sanders Technology Center 334-876-9241 August 2021

Table of Contents

President's Message	page 3
Vision, Mission, and Goals	page 4
History of the College	page 5
Organizational Chart	page 6
College Committees	page 7
Executive Summary	page 8
Admissions and Enrollment	page 9
Academic	page 14
Student Financial Information	page 16
Faculty and Staff	page 17

Building Bridges to the Future

President's Message

On behalf of Wallace Community College Selma (WCCS), I present to you our Fact Book. As president, I am proud of the contributions the College makes to the quality of life in the City of Selma and the surrounding counties. The College's faculty, staff, and administration are dedicated to the values that distinguish WCCS' unique role in higher education and make the College a critical community resource-access to educational opportunities, affordability, quality, diversity, and strong student success services. I am proud that WCCS continues to have a far-reaching positive impact upon students of all ages.

WCCS is fully accredited and widely regarded as one of the finest community colleges in the state and nation. WCCS is known for its academic rigor, outstanding technical training programs, superb faculty, comprehensive student services, community outreach, and excellent facilities.

If your educational goal is to attain a degree, prepare for transfer, get a new job or advance in your chosen career, WCCS is your college. WCCS is "Building Bridges to the Future" through innovative, flexible, and high-quality programs. As we continue to expand our mission and goals by meeting the needs of our students and the community, I am certain that the variety of academic programs and career-training we offer at WCCS will suit your goals and your passion.

Through the years, over 17,220 graduates have gained the knowledge and skills they need to earn their associate degrees, transfer to a four-year institution of higher education or enter the work force. I encourage you to browse our website (www.wccs.edu) and seriously consider Wallace Community College Selma.

Sincerely,

James M. Mitchell, Ed.D.

Jan The Attaly

President

VISION

The College shares a vision of a learning-centered education that is responsive to the needs of our service area and is manifested by quality teaching, opportunities for learning, effective educational support services, and access to a quality education. Challenged by change and innovation, the College will move forward to create a future responsive to the diverse needs of students, community, and state.

PHILOSOPHY

The philosophy of Wallace Community College Selma is expressed in the following beliefs:

- Education is essential to the economic, social, environmental, and political well-being of the citizens of West Central Alabama,
- Education should be made academically, geographically, physically, and financially accessible to all students,
- Wallace Community College Selma is uniquely qualified to deliver excellent and equitable educational opportunities and services,
- Quality education requires unity and cooperation of all stakeholders who work together toward a common goal.

MISSION

The mission of Wallace Community College Selma is to provide high-quality, learning-centered educational opportunities and services through diverse instructional-delivery modes that are responsive to individual, community, state, and global needs.

COLLEGE GOALS

- 1. Promote and provide quality, teaching and learning environments and experiences that enhances the development of knowledge, skills, behaviors, and values for students and enables them to be successful in the workforce or subsequent education. (**Teaching and Learning**)
- 2. Promote high quality student experiences through services consistent with student needs, interests and abilities that lead to student development and success. (Student Focus / Services Success)
- 3. Broaden the development of educational and administrative technology that enhances student learning and improve college management processes and functions. (**Technology**)
- 4. Provide high quality workforce development programs that meet the needs of businesses and industries and enhance the economic development efforts of the region and the state.

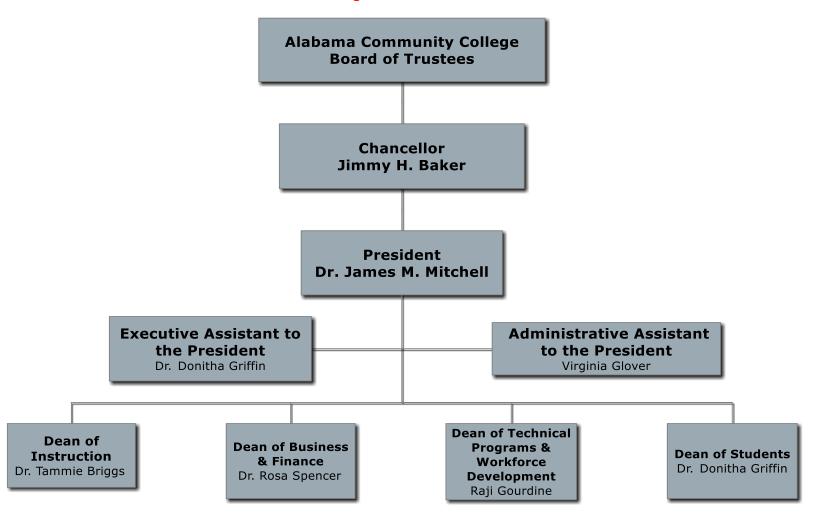
(Workforce/Economic Development)

- 5. Foster key relationships with community leaders to support community engagement and development efforts in the college's service area. (Community Engagement / Development)
- 6. Provide an Adult Education program that alleviate educational gaps and help participants gain economic and social mobility. (Adult Education)
- 7. Implement a strategic enrollment management plan that has a positive impact on the college's financial stability (Enrollment)
- 8. Improve efficient operations of the College. (Efficiency of Operations)

History of Wallace Community College Selma

- 1963 George Corley Wallace State Community College had its origin as William Rufus King State Vocational Technical School
- 1973 Alabama State Board of Education authorized the second change of the institution's name to George Corley Wallace State Community College and the Associates in Arts and Assoicates in Sciences programs were offered
- 1974 Institutional accreditation was granted by the Southern Association of College and Schools Commission on Colleges (SACSCOC)
- 1982 The Associate Degree in Nursing was accredited by the Accreditation Commission for Education in Nursing (ACEN)
- 1984 The Practical Nursing Program was accredited by the Accreditation Commission for Education in Nursing (ACEN)
- 1990 Under the administration of President Dr. Julius Brown, the marketing name of the College became Wallace Community College Selma (WCCS)
- 2000 Dr. James M. Mitchell became the third and most visionary president
- 2002 WCCS started a Dual Enrollment Program, allowing high school students to get a jump start on their college career
- 2005 WCCS became the only community college to be named an AMSTI site
- 2007 WCCS partnered with SECME, the Bill and Melinda Gates Foundation, Jobs for the Future, and the Selma City School System to house the first Early College Program in the State of Alabama
- 2009 WCCS was approved by the Southern Association of College and Schools Commission on Colleges to offer distance education
- 2010 WCCS was approved by the Southern Association of College and Schools Commission on College to offer the AS and AA degrees fully online
- 2015 The Associates Degrees in Applied Science in Business Administration, Computer Information Systems, and Office Administration were accredited by Accreditation Council for Business Schools and Programs
- 2019 WCCS expanded its service area to include Autauga, Chilton, Dallas, Greene, Hale, Lowndes, Marengo, Perry, Sumter, and Wilcox counties
- 2019 WCCS opened an offsite campus in Demopolis, AL offering career technical educational programs
- 2019 WCCS was selected as the first college to house a Best Buy Teen Tech Center

Organizational Chart



College Committees

Administrative Advisory Committee

Policy Review Committee

Admissions Appeals Committee

Calendar/Registration Committee

Athletics Committee

Scholarship Committee

Library Committee

Graduation Committee

Student Activities Committee

Campus Beautification Committee

Financial Aid Academic Progress Appeals Committee

Grievance Committee

Strategic Planning Council

College Goal 1 Teaching and Learning

Curriculum Committee

Substantive Change Committee

College Goal 2 Student Focus / Services Success

Transitional Studies Task Force Committee

E-Learning Policy Advisory Committee

College Goal 3 Technology

College Goal 4 Workforce / Economic Development

College Goal 5 Community Engagement / Development

Recruitment/Marketing Committee

College Goal 6 Adult Education

College Goal 7 Enrollment

Admissions

Goal 8 Efficiency of Operations

Catalog/Student Handbook Committee

Health and Safety Committee

Faculty/Staff Handbook Committee

Facility Master Plan Committee

IEP Assessment Committee

Executive Summary

George Corley Wallace State Community College (WCCS) enrolled 1,316 students in Fall 2020. The majority of students enrolled were women (65%), Black or African American (75%), and enrolled part-time (65%). Because of an increase in dual enrolled high school students, 28% of students are age 18-19 and 29% are under age 18.

WCCS enrolled 235 first time freshmen in Fall 2020. The majority were enrolled full time (76%), Black or African American (75%) and were 59% women and 41% men.

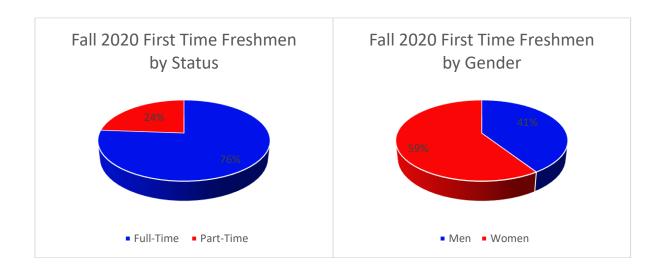
The most popular majors were the Associates in Science, Associates in Nursing, and Welding. In Fall 2020, there were 303 class sections offered that produced 11,469 credit hours. The annual credit hour proudction for Fall 2020, Spring 2021, and Summer 2021 was 29,057. WCCS awarded 391 degrees in Summer 2019, Fall 2019, and Spring 2020. Of the 391 degrees awarded, 30% were certificates and 70% were Associates degrees.

Students received a total of \$1,940,512.57 in financial aid, with 635 students receiving \$1,416,728.00 in Pell Grants, for an average dispersment of \$2,241.66.

In Fall 2020, WCCS employed 228 faculty and staff. Of the total faculty and staff, 21% were full time faculty, 21% were part time faculty, 39% were full time staff, and 19% were part time staff.

Admissions and Enrollment

Fall 2020 First Time Freshmen						
	F	ull-Time	Part-Time			
	Men	Women	Men	Women		
Black or African American	51	86	12	27		
White	26	13	6	11		
Hispanic/Latino		1				
Two or More Races	1	1				
Total	78	101	18	38		
Total Full-Time/Part-Time	179 56			56		
Grand Total	235					



Retention Rates of First Time D	egree Seeking Freshmen
Fall 2019 FT Cohort	242
Enrolled Fall 2020	139
Retention Rate	57%
Fall 2019 PT Cohort	35
Enrolled Fall 2020	6
Retention Rate	17%
Fall 2019 Cohort	277
Enrolled Fall 2020	145
Retention Rate	52%

Fall 2020 First Generation College Students			
349	26.5%		

Fall 2020 Enrollment by Major				
Program Name	Headcount			
Computer Information Systems	19			
Cosmetology	9			
Drafting and Design	9			
Associate in Arts	20			
Associate in Science	455			
Criminal Justice	3			
Masonry	17			
Electrical Technology	30			
Industrial Maintenance Technology	11			
Welding	100			
Associate Degree Nursing	125			
Practical Nursing	56			
Patient Care Technician	15			
Business Administration	43			
Office Administration	8			
Undeclared	396			
Total	1,316			

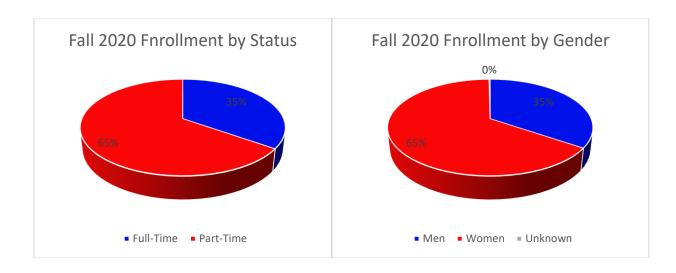
Fall 2020 Enrollment by State			
AL	1,294		
FL	4		
GA	8		
MD	2		
MS	1		
TX	1		
Unknown or International	9		
Total	1,316		

Fall 2020 Class Sections and Credit Hour Production				
	Sections	СНР		
Traditional	214	5,750		
E-Learning	89	5,719		
Total	303	11,469		

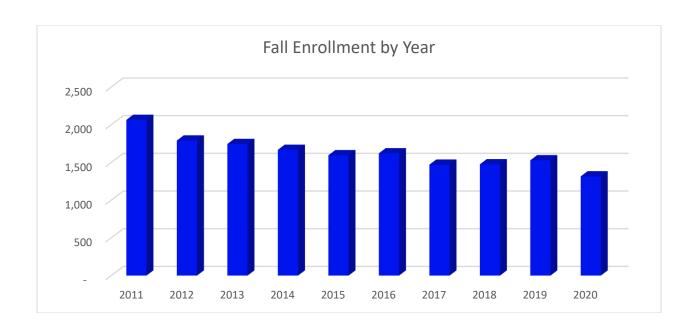
Fall 2020 Enrollment by Classification and Degree								
AA AAS AS CER NDS Total								
Non-degree seeking undergraduate					12	12		
Freshman	8	56	219	59		342		
Sophomore	12	180	236	146		574		
High school student					388	388		
Total	20	236	455	205	400	1,316		

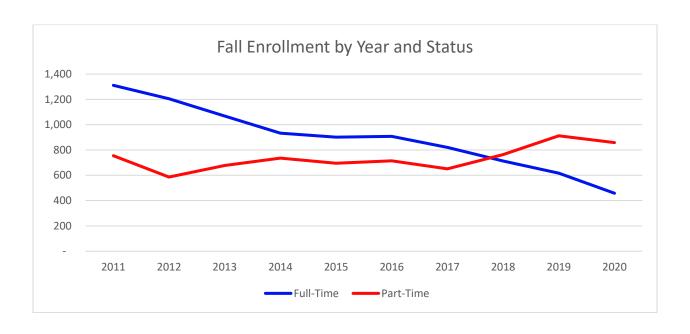
	Fall 2020 Enrollment by Age Range and Enrollment Status						
	Full-Time	Part-Time	Total	%			
Under 18	11	369	380	29%			
18-19	258	104	362	28%			
20-21	79	77	156	12%			
22-24	39	70	109	8%			
25-29	36	81	127	10%			
30-34	12	55	67	5%			
35-39	11	41	52	4%			
40-49	11	39	50	4%			
50-64	1	12	13	1%			
65 and Over	-	-	-	0%			
Total	458	585	1,316	100%			
Age 24 and under	84%	72%	77%				
Age 25 and over	16%	28%	23%				
Average Age			22.0				

Fall 2020 Enrollment by Status, Gender, and Ethnicity							
	Full-Time			Part-Time			Total
	Men	Women	Unknown	Men Women Unknown			
American Indian					1		1
Asian			1	1	1		3
Black or African American	125	228		203	432	2	990
Hispanic/Latino		3		2	6		11
Non-Resident Alien	2	1			3		6
Pacific Islander				1			1
White	46	38		64	123		271
Two or More Races	3	7		5	9		24
Unknown	2	2		1	4		9
Total	178	279	1	277	579	2	1,316



Fall Enrollment by Year and Status						
	Full-Time	Part-Time	Total			
2010	1,341	775	2,116			
2011	1,311	754	2,065			
2012	1,205	586	1,791			
2013	1,068	677	1,745			
2014	933	735	1,668			
2015	901	695	1,596			
2016	908	714	1,622			
2017	820	651	1,471			
2018	713	763	1,476			
2019	617	912	1,529			
2020	458	858	1,316			





Academic

Fall 2020, Spring 2021, and Summer 2021 Credit Hour Production							
Department Code (CIP Code)	Fall 2020	Spring 2021	Summer 2021	Total			
ACR (150501)	30	108		138			
BIO (260101)	1,144	1,224	880	3,248			
BUS (520201)	384	396	81	861			
CHM (400501)	48	76	72	196			
CIS (110101)	591	441	402	1,434			
COS (120401)	135	120	138	393			
CRJ (430107)	27			27			
DDT (151301)	153	165	78	396			
ECO (450601)	180	147	96	423			
ELT (460302)	276	228	192	696			
ENG (230101)	1,152	1,146	972	3,270			
ENR (320199)	40	20		60			
HED (340199)	429	285	117	831			
HIS (540101)	675	642	693	2,010			
HPS (519999)	231	201	63	495			
INT (470303)	117	105	39	261			
LBS (250101)	15	7	2	24			
MAH (270101)	117	78	39	234			
MAS (460101)	210	189	153	552			
MTH (270101)	785	570	576	1,831			
MUS (500902)	465	441	183	1,089			
NAS (513902)	74	140	40	254			
NUR (513801)	1,215	1,423	484	3,122			
OAD (520401)	54	57		111			
ORI (370103)	208	142	66	416			
PED (340103)	29	8		37			
PHL (380101)	96	69	39	204			
POL (451001)	12	36		48			
PSY (420101)	423	531	228	1,182			
REL (380201)	165	213	102	480			
SOC (451101)	63	36	54	153			
SPC (231001)			15	15			
SPH (231001)	345	429	207	981			
WDT (480508)	1,581	1,284	720	3,585			
Totals	11,469	10,957	6,631	29,057			

Degrees Awarded - Summer 2019, Fall 2019, and Spring 2020						
Program	AA	AAS	AS	CER	STC	
Computer Information Systems		5		1		
Cosmetology				4		
Drafting and Design		3		5		
Associate in Arts	61					
Associate in Science			126			
Masonry				4	4	
Electrical Technology		5		7		
Industrial Maintenance Technology		2		4		
Welding				55		
Associate Degree Nursing		57				
Practical Nursing				27		
Patient Care Technician				4		
Business Administration		13				
Office Administration		2		1	1	
Total	61	87	126	112	5	

Degrees Awarded by Year and Level					
	Certificates	Associates	Total		
SU 2017, FA 2017, SP 2018	215	259	474		
SU 2018, FA 2018, SP 2019	168	293	461		
SU 2019, FA 2019, SP 2020	117	274	391		

Fall 2020 Students Enrolled in Remedial Courses				
Math Only	32			
English Only	3			
Math and English	7			

Student Financial Information

In State Annual Student Tuition and Fees				
2020	2019	2018		
\$152 per credit hour	\$150 per credit hour	\$148 per credit hour		
X	X	X		
24 credit hours	24 credit hours	24 credit hours		
\$3,648.00	\$3,600.00	\$3,552.00		

Fall 2020 Student Financial Aid				
Received	916			
Not Received	400			

Student Aid Name	Category	Amount	Headcount*	Average Aid
Federal Work Study	FEDR - Federal grants	\$16,329.78	12	\$1,360.82
Pell Grant	FEDR - Federal grants	\$1,416,728.00	632	\$2,241.66
Supplemental Educational Opportunity Grant	FEDR - Federal grants	\$58,800.00	78	\$750.00
Institutional Scholarship	INST - Institutional grants	\$30,927.00	16	\$1,932.94
Employee Dependent Waiver	INST - Institutional grants	\$14,630.00	13	\$1,125.38
Gear Up Alabama Children	INST - Institutional grants	\$6,672.00	4	\$1,668.00
Athletic Scholarship	INST - Institutional grants	\$146,390.02	45	\$3,253.11
Alabama Student Assistance Program	STLC - State/local grants	\$13,500.00	18	\$750.00
Career Technical Dual Enrollment Scholarship	STLC - State/local grants	\$236,835.77	247	\$958.85
Total		\$1,940,512.57		

Faculty and Staff

Fall 2020 Faculty and Staff Profile							
	FT Faculty	PT Faculty	FT Staff	PT Staff	Total		
American Indian/Alaskan Native		0			0		
Black or African American	38	27	74	30	169		
White	5	14	7	7	33		
Unknown	4	6	7	7	24		
Two or More Races	1	1			2		
Total	48	48	88	44	228		

Faculty and Staff by Employment Status by Occupational Category					
	2020		2019		
	Full-Time	Part-Time	Full-Time	Part-Time	
Business and Financial Operations	3	0	4	0	
Community Service Legal Arts and Media	4	9	5	9	
Computer Engineering and Science	2	0	2	0	
Instructional research and public service	48	48	46	53	
Librarians Curators Archivists and Student and	16	0	13	2	
Academic Affairs and Other Education Services					
Management	19	6	16	4	
Natural Resources Construction and Maintenance	1	0	1	0	
Office and Administrative Support	35	12	33	8	
Production Transportation and Material Moving	1	0	0	0	
Service Occupations	7	17	10	22	
Total	136	92	130	98	
Grand Total	228 228		28		